# The "One Minute Preceptor": 黄金一分鐘教學法

血液腫瘤科 滕傑林

# 醫學臨床教育常用的教學方法

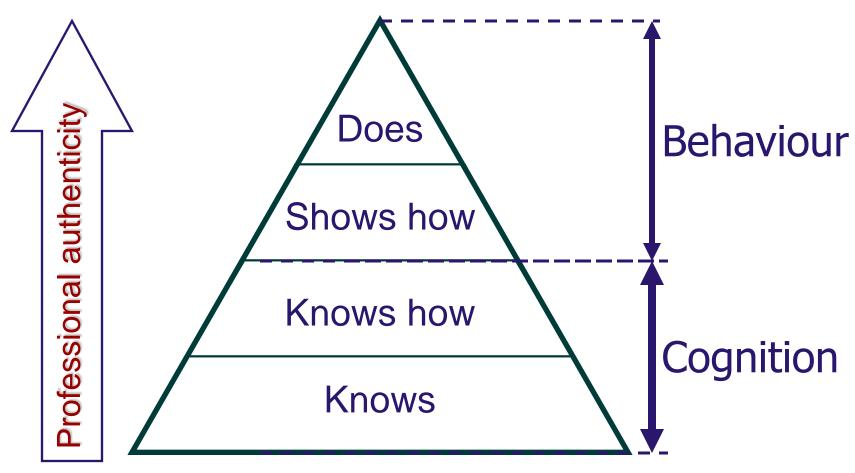
- 閱讀(Readings)
- 演講(Lectures)
- 示範(Demonstration)
- 小組討論(Group Discussion)
- 標準病人(Standardized patients)
- 模具(Simulators)
- 臨床經驗(Clinical experiences)
- 角色模範(Role models)

## When do we learn most?

Teach others	Average Retention Rate <sup>1</sup> 80%
Practice by doing	75%
Discussion group	50%
Demonstration	30%
Audiovisual	20%
Reading	10%
Lecture	5%

<sup>&</sup>lt;sup>1</sup> National Training Laboratories, Bethel, Maine, USA

## 醫院中的教學是要教 "Does"



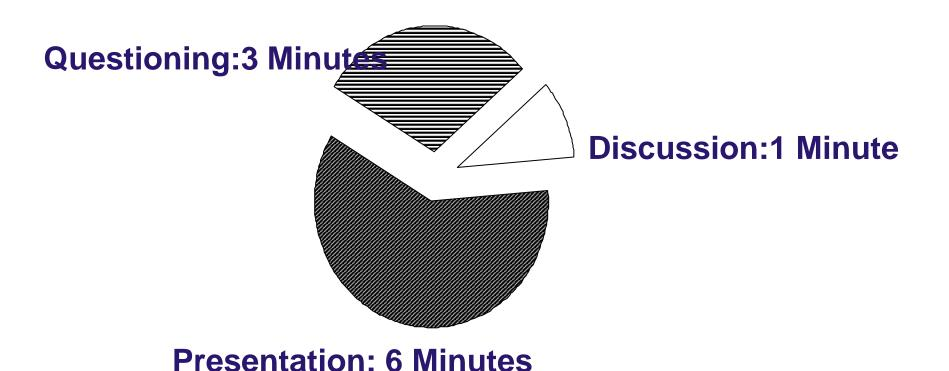
Miller GE. The assessment of clinical skills/competence/performance. Academic Medicine (Supplement) 1990; 65: S63-S7.

# **Teaching Styles**

- Expert
- **■** Socratic
- Others?
- "One Minute"

## The "One Minute Preceptor"

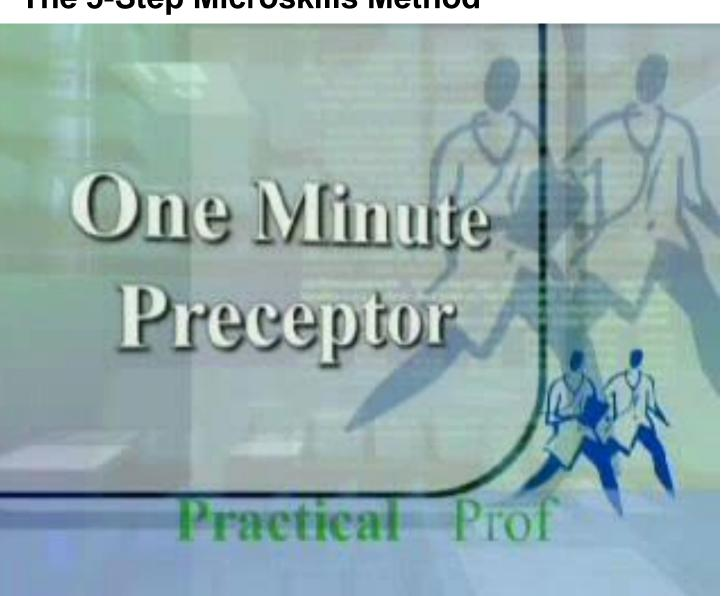
10 Minutes of "Teaching Time"...



## 五步驟快速臨床教學法 The 5-Step Microskills Method

- 1. Get a
- 2. Prob
- 3. Rein<sup>.</sup> Done
- 4. Give Error
- 5. Teac Princ





## **Get a Commitment**

- 請學員簡報case (約5-6分鐘)
- 開始教學提問
- 舉例:
  - 你認為為什麼她會有右肘關節痛?
  - 根據你問到的病人history,你還要做哪些focused PE?
  - 你還有什麼鑑別診斷?
  - 你還需要做什麼檢查嗎?
  - 你認為該如何治療這個病人?
  - 你覺得她需要住院嗎?

## **Probe for Supporting Evidence**

#### Why?...

■ 可以幫助老師評估學員的knowledge與能力(是真的會還是碰巧 猜對了)

#### ■ 舉例:

- 爲什麼你會這樣想?
- 哪些history, PE 或Lab 檢查結果支持你的想法?
- 你爲什麼選Penicillin,不選第一代cephalosporin?
- 你爲什麼認為這個病人需要住院?
- 你特別檢查他的有無flank knocking pain是考慮什麼?

## 稱許嘉行 Reinforce What Was Done Well

#### Describe specific behaviors and likely outcomes

- Why?...
  - 做對的行為被稱讚之後可以有正向加強的效果
  - 下次繼續保持

#### ■ 舉例

- "Your diagnosis of `probable pneumonia' was well supported by your history and physical. You clearly integrated the patient's history and your physical findings in making that assessment."
- "Your presentation was well organized. You had the chief complaint followed by a detailed history of present illness. You included appropriate additional medical history and medications and finished with a focused physical exam."

## 更正錯誤 Guide Errors/ Omissions

- Describe what was wrong (be specific), what the consequence might be, and how to correct it for the future
- Why?... Corrects mistakes and forms foundation for improvement.

#### ■ 舉例:

- 你剛剛用耳鏡在幫病人檢查時我注意到病人有不舒服的 表情...
- 你剛剛觸診病患關節時力道不大夠,應該....

## 教通則就好 Teach a General Principle

#### ■ Why?

■ 下次才能舉一反三

#### ■ 舉例:

- 第一線要決定哪些肺炎病患需要住院雖有點困難,但是還是有 criteria 可循....
- Remember 10-15% people are carriers of Strep., which can lead to false positive strep tests."
- "In looking for information on what antibiotics to choose for a disease.
  I have found it more useful to use an up-to-date hand book than a textbook which may be several years out of date."

#### **Indications for Hospitalization - Pneumonia**

- The two most commonly used prediction rules are the Pneumonia Severity Index (PSI) and CURB-65
- CURB-65 uses five prognostic variables:
  - Confusion (based upon a specific mental test or disorientation to person, place, or time)
  - Urea (blood urea nitrogen in the United States) >7 mmol/L (20 mg/dL)
  - Respiratory rate >30 breaths/minute
  - Blood pressure [BP] (systolic <90 mmHg or diastolic <60 mmHg)</li>
  - Age >65 years
    - 0-1 門診治療
    - 2 住院
    - >=3 住加護病房

# 老師做總結

#### ■ Why?...

- Limits Time.
- Directs remainder of the encounter.

#### ■ 舉例:

Let's go back in the room and I'll show you how to get a good throat swab. Tell me when we have the results, and I'll watch you go over the treatment plan.

## **Take Home Message**

- 一分鐘五步驟黃金教學法
- "5" Step Microskills Method
  - 1. 投入教學Get a Commitment
  - 2. 追問證據Probe for Supporting Evidence
  - 3. 稱許嘉行Reinforce What Was Done Well
  - 4. 糾正錯誤Give Guidance About Errors or Omissions
  - 5. 教導通則Teach a General Principle

## 明天回到病房,你會怎麼教你的學生?

## **Show time**

- 俞V & 陳intern
- Recurrent UTI in a 58 y/o woman

## Recurrent UTI in a 58 y/o woman

- Urinary incontinence (41% versus 9 % for cases and controls, respectively)
- Presence of a cystocele (19% versus 0 %)
- Postvoiding residual urine (28% versus 2%)
- Multivariate analysis showed the following factors were most strongly associated with recurrent UTI (presence of a cystocele or a postvoiding residual urine were excluded because of low frequency in the controls):
  - Urinary incontinence (OR 5.79)
  - A history of UTI before menopause (OR 4.85)
  - Nonsecretor status (OR 2.9)

## **Practice Makes Perfect**

